

MEDICAL MATTRESS CATALOGUE

MADE IN AUSTRALIA

CONTENTS

3	HIGH - VERY HIGH RISK High to Very High Risk Pressure Care Mattress
04 08	ZEPHAIR ALAISE
11	HIGH RISK High Risk Pressure Care Mattress
12	SOVEREIGN S7
14	MEDIUM RISK Sovereign Pressure Care Mattresses
15	ICON MAXX
17	HOMECARE ICON SOFT
18	HOMECARE ICON MEDIUM
19	HOMECARE ICON FIRM
22	MATTRESS COVERS

- 24 ADVANTIFLEX CLASSIC
- 25 LUXURY QUILTED HOMECARE
- 27 CUSTOM OPTIONS

28 CONTACT DETAILS

VERY HIGH RISK

MATTRESSES SYSTEM

The Forté Zephair Gentle Critical Care Air mattress system provides true leadership when patient care demands unprecedented comfort alongside outstanding care. Tried and trusted by facilities and homecare alike, the Zephair provides Gentle Critical Care, Pressure Injury Prevention, Pain Management, Comfort & Compliance, Stability and Safety and mitigation of Falls Risk. By optimising patient function, and reducing risk of pain and injury, the Zephair increases dignity, independence and cognitive welfare for vulnerable patients.



ZEPHAIR

Gentle Critical Care Air Mattress System

Unique powered hybrid air mattress system offering unparalleled pain management and patient compliance alongside a high level of pressure care and functional support.



Code	Dimer (L x W x		9	Size	Pr	oduct Ratings
ZAS1000	1980x8	80x215	s	ingle	Shear	0 5
ZASL1000	2030x8	80x215	Sing	le, Long	& Friction	
ZAKS1000	1980x10)50x215	King	g Single	D	0 _ 5
ZAKSL1000	2030x10)50x215	King Si	ngle, Long	Repositioning	
ZAEW1000	1980x11	50x215	Exti	ra-Wide	Infection	0 _ 5
ZAEWL1000	2030x11	50x215	Extra-\	Vide, Long	Control	
ZAD1000	1980x13	50x215	D	ouble	F :	0 5
ZADL1000	2030x13	50x215	Dout	ole, Long	Firmness	
ZAQ1000	1980x15	30x215	G	lueen	Moisture &	0 5
ZAQL1000	2030x15	530x215	Que	en, Long	Microclimate	
ZAK1000	1980x18	50x215		King	Performance	0 5
ZAKL1000	2030x18	350x215	Kin	g, Long	& Longevity	
-	Custo	omise	To suit any	/ bed platform	Mobility &	0 5
Cover			Warranty	y	Function	Ĩ Ĩ −−− Ĩ
Premiflex Ultra	5 Year Foam / 4 Year Cover 2 Year Air Cell / 1 Year Pump		Pressure Care Rating	HIGH - VERY HIGH RISK		
Therape	utic Weight	Range			Applic	ations
	30 - 180kg			» Hospital W	/ards » Aged Care	» Palliative Care » Homecare

FOAM CORE FEATURES





PATIENT INTERFACE - UPPER LAYER

- » Airoform Response Immersion Interface
- » High open-cell elasticity for patient immersion
- » Anti-microbial treatment applied to foam maximises longevity and core micro-climate
- » Conforms to EPUAP, NPUAP & PPPIA Guidelines for quality and comfort.



PATIENT INTERFACE - LOWER LAYER

- » Airoform Memory Breathe Immersion Layer
- » High Temperature Stability to deliver consistent immersion, performance and comfort
- » Maximises Patient contact with Support Surfaces Providing Pressure Redistribution
- » Alleviates localised pressure points
- » Depth calibrated to maximise functionality and patient mobility
- » Prevents collapse, tearing and side-ways twisting of second layer to ensure patient receives full immersion benefit
- » Increases lateral sheer relief by connecting cells within second layer together
- » Unique Airoform Breathe ventilation system minimises heat entrapment and enhances core circulation providing a cooler sleep surface
- » Visco-elastic/Memory Foam cell structure provides low-shear surface
- » Firmness: Soft



PREMIUM FIRM FOUNDATION LAYER

- » Provides protection against 'bottoming-out' during transfer, repositioning and whilst in the inclined/fowler position
- » Provides exceptional comfort, support for repositioning and patient care
 - » Provides protection to air system from bed base
 - » Provides patient protection should a prolonged power outage occur.



22 CELL, ALTERNATING AIR SYSTEM

- » 125mm depth facilitates immersion
- » Ultra-flexible, soft-touch material
- » 22 cell system. Narrow cell design minimises patient disturbance yet provides full air system
- » Available in Single or King Single Width. Wider sizes are manufactured with pressure care & comfort infill panel / mattress.



EASY TO ACCESS CPR

- » Positioned on air supply tubes
- » Access is not impeded by bed linen or side rails.



MODULAR DESIGN

- » Every component is modular and replaceable for low ongoing operational costs
- » 360° access zipper for ease of maintenance.



SILENT ERGONOMIC PUMP

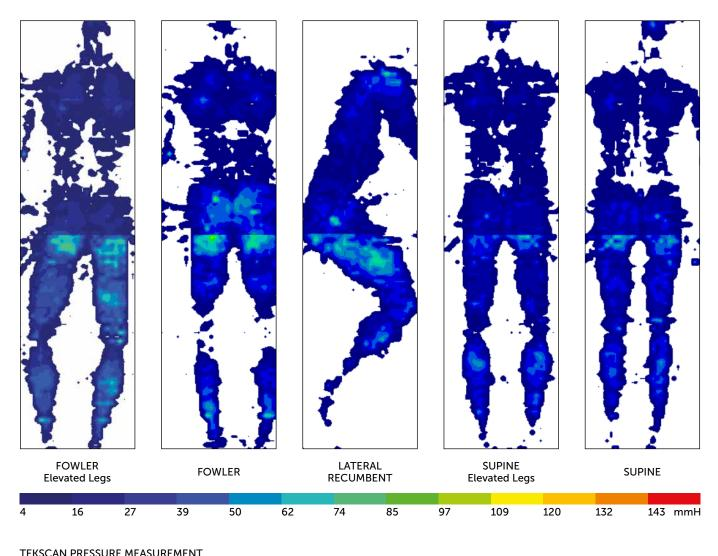
- » Silent operation minimising patient disturbance
- » Intuitive, simple operation
 - » One-touch quick-change air filter for ease of maintenance
 - » Mounts to wide variety of beds
 - » Quality componentry
 - » Full after-sales backup and support
 - » Low pressure indication & power failure alert.



POWER CORD SAFETY RETENTION SYSTEM

- » Integrated loops enable the power cord to be fastened to the side of the mattress
- » Prevents trip hazards and power cord entrapment by adjustable bed surface
- » Press-stud closure allows easy fitment

CLINICAL PRESSURE MAPPING




TERSCAN PRESSURE MEASUR				
System: 7.20C	Rows : 104	Sensel Area: 2.89008cm ²	Micro Second: 0	
Sensor Type: 5400D	Cols : 34	Seconds per Frame: 0.010319	Units: mmHg	
PRESSURE MAPPING PARAME	TERS			
Bed Surface: Icare Medical Kin	g Single	Subject: 98kg, Male	Height: 188cm	
Duration: Pressure Mapping w	Ambient Temperature: 21°C			

ALAISE


The Revolution In Pumpless Air

"The Forté Alaise truly allows for exceptional pressure redistribution, without compromising on stability or function. A seamless and practical combination of air and foam technology ensures maximum comfort and care across all environments."



Code		n sions : D mm)	9	Size	Pr	oduct Ratings
AL\$1000	1980x8	80x185	S	ingle	Shear	0 5
ALSL1000	2030x8	80x185	Sing	le, Long	& Friction	
ALKS1000	1980x10	050x185	Kin	g Single	D	0 _ 5
ALKSL1000	2030x10	050x185	King Si	ngle, Long	Repositioning	
ALEW1000	1980x11	L50x185	Ext	ra-Wide	Infection	0 5
ALEWL1000	2030x1	150x185	Extra-\	Wide, Long	Control	
ALD1000	1980x13	350x185	D	ouble		0 5
ALDL1000	2030x13	350x185	Doul	ole, Long	Firmness	
ALQ1000	1980x15	530x185	G	lueen	Moisture &	0 5
ALQL1000	2030x1	530x185	Que	en, Long	Microclimate	
ALK1000	1980x18	350x185		King	Performance	0 5
ALKL1000	2030x18	350x185	Kin	g, Long	& Longevity	
-	Custo	omise	To suit any	/ bed platform	Mobility &	0 5
Cover			Warrant	y	Function	
Premiflex Ultra	Premiflex Ultra 5			ear Foam / 4 Year Cover 5 Year Air Cell		HIGH - VERY HIGH RISK
Therapeu	tic Weight	Loading			Applic	ations
	300kg			» Hospital W	/ards » Aged Care	» Palliative Care » Homecare

FOAM CORE FEATURES



PREMIUM FIRM FOUNDATION LAYER & HINGED STRENGTHENED SIDES

- » Improves patient safety and encourages central patient positioning
- » Enables ease of primary patient care & makes patient transfers easier and safer
- » Unique hinge profile sides reduce foam fatigue and allows mattress to easily conform to varied bed positions
- » Provides protection against 'bottoming-out' during transfer, repositioning and whilst in the Inclined/Fowler position
- » Provides exceptional comfort, support for repositioning and patient care
- » Provides protection to air system from bed base




SUPPORT / ANTI-SHEAR RESERVOIR

- » Allows displacement of air from within sacral region to redistribute pressure posterior of the knee
- » The knee pit or popliteal is typically an area of the body that is not in contact with the support surface
- » Accommodates change in user weight distribution over a variety of postural positions



SUPER SHEAR INNER COVER


- » Low friction, Anti-Shearing Inner cover compartmentalised to segregate the modular regions of the Alaise in turn delivering a series of shear reduction levels
- » Dramatically reduces shearing forces at the patient interface
- » Fine stretch Lycra based material is wrinkle free and conforms to varied bed positions
- » Provides additional protection to the mattress core



AIROFORM RESPONSE IMMERSION INTERFACE LAYERS

- » High open-cell elasticity for temperate stability and to maximise functionality and patient mobility
- » Maximises Patient contact with Support Surfaces Providing Pressure Redistribution
- » Alleviates localised pressure points
- » Anti-microbial treatment applied to foam maximises longevity and core Micro-Climate
- » Conforms to EPUAP, NPUAP & PPPIA Guidelines for quality and comfort
- » Firmness: Unique combination of Soft & Medium

CLINICAL PRESSURE MAPPING



TEKSCAN PRESSURE MEASUREMENT

System	7.20C
Rows	104
Sensel Area	2.89008cm ²
Micro Second	0
Sensor Type	5400D
Cols	34
Seconds per Frame	0.010319
Units	mmHg

PRESSURE MAPPING PARAMETERS

Bed Surface	Alrick, 2001WMKII Series Bed
Relative Humidity	51%
Ambient Temperature	21°C
Height	178cm
Alrick, 2001WMKII Series Bed	81kg, RESNA/NPIAP 50th percentile male mannequin
Duration	Pressure Mapping was captured after 6 hours of subject laying upon support surface

HIGH RISK

SOVEREIGN PRESSURE CARE MATTRESSES


The Sovereign premium high risk static foam mattress range designed by Forté Healthcare using synergistic combinations of market leading technologies deliver the ultimate blend of longevity, patient care and comfort. Forté Healthcare has designed the Sovereign range specifically to provide an exceptional level of support for repositioning and transfers, as well as micro-climate control. Wide therapeutic weight range makes our mattresses suitable for almost any bed platform.



SOVEREIGN S7

Game Changing Foam Innovation

The Sovereign S7 is the culmination of years of development and clinical feedback, resulting in the most-advanced foam surface for the combination of support, care, comfort and longevity. Utilising foam technology exclusive to Forté Healthcare and manufactured specifically for users seeking a higher care surface, the S7 is an adaptive mattress designed to meet individual requirements.



SPECIFICATIONS


Product Code with Homecare Cover	Product Code with Continence Cover	Dimensi (L x W x D		S	ize	P	roduct Ratings	
\$7\$1000QC	S7S1000PU	1980x880x	(190	Si	ngle	Shear	0 5	
S7SL1000QC	S7SL1000PU	2030x880>	(190	Singl	e, Long	& Friction		
S7KS1000QC	S7KS1000PU	1980x1050	x190	King	I Single	Denesitiening	0 5	
S7KSL1000QC	S7KSL1000PU	2030x1050	x190	King Si	ngle, Long	Repositioning		
S7EW1000QC	S7EW1000PU	1980x1150	x190	Extr	a-Wide	Infection	0 5	
S7EWL1000QC	S7EWL1000PU	2030x1150	x190	Extra-V	Vide, Long	Control^		
S7D1000QC	S7D1000PU	1980x1350	x190	Do	ouble	Firmness	0 5	
S7DL1000QC	S7DL1000PU	2030x1350	x190	Doub	le, Long	Firmness		
\$7Q1000QC	S7Q1000PU	1980x1530	x190	Q	ueen	Moisture &	0 5	
S7QL1000QC	S7QL1000PU	2030x1530	x190	Quee	en, Long	Microclimate		
S7K1000QC	S7K1000PU	1980x1850	x190	ŀ	(ing	Performance	0 5	
S7KL1000QC	S7KL1000PU	2030x1850	x190	King	g, Long	& Longevity		
-		Customi	se	To suit any	bed platform	Mobility &	0 5	
	Cover			Warra	nty	Function		
Premiflex Ultra (Continence) 5 Ye or Luxury Homecare 4					Ultra n Core over are 2 years	Pressure Care Rating	MEDIUM - VERY HIGH	
٦	Therapeutic We	ight Range	2			Appl	ications	
	30 - 250k	(g*			» Hospital Wards » Aged Care » Palliative Care » Homecare**			

*For 2 user mattresses (Queen/King) Theraputic Weight Rage is per user

** Due to infection control standards Luxury Homecare can only be used in Homecare

^ Premiflex Cover Only

FOAM CORE FEATURES




ADVANCED PRESSURE REDISTRIBUTION

- » Airoform memory foam gel upper conforms naturally to the shape of the body for optimal contact with the surface and equalized pressure redistribution
- » Individual cells within the adaptive Ventraflow® layer contour to the body profile for deep immersion and envelopment of bony high-risk areas.
- » Cells are zoned to ensure support is posturally aligned. Pressure redistribution is maintained relative to the applied weight in the area.



BREATHABILITY AND IMPROVED MICRO-CLIMATE

- » Next generation Ventraflow® provides unrestricted Air Movement which takes heat and moisture away from pressure areas with the unique Air Channel System.
- » Full Side-to-Side and End-to-End air flow channels balances internal mattress conditions with external temperature and humidity, minimising localised hotspots.



REDUCED FRICTION/SHEAR

» When the skin sticks to a surface during body movement, it creates a force that stretches the tissues beneath the surface, known as 'shear'. As a major contributor to pressure injuries, mattress selection with insufficient shear protection will impact skin integrity.

Shearing is addressed with the following features;

Multiple Anti-Shear Layers - transfers shear forces deep within the mattress

Compartmentalised Design – keeps immersion layer aligned with the user throughout full bed movements. Lycra, high-stretch breathable SuperShear® inner cover allows controlled movement between mattress layers.

Dual Immersion Design - Ventraflow® engineered foam technology provides dynamic bi-directional absorption of micro-movements.



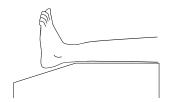
SAFETY AND FALLS PREVENTION

- » Proprietary technology enables integrates high-support foam within the engineered Ventraflow® system, creating high support edges for safe transfers and repositioning without compromising breathability.
- » Inbuilt strengthened sides provide structural support during transfers.



MOBILITY, INDEPENDENCE & EASE OF REPOSITIONING

- » Ultra-high rebound foam technology makes it easier to roll and reposition.
- » The unique response technology within the anatomical Ventraflow® system and Airoform® layers ensures high reactivity to movement, resulting in immediate response to posture changes without compromising on pressure care.



HEEL SLOPE

» A subtle integrated heelslope at 5 degrees gently transfers pressure away from the critical heel region.

MEDIUM RISK

HOMECARE ICON LUXURY PRESSURE CARE MATTRESS RANGE

The Forté Homecare ICON Mattress provides the perfect culmination of special care, unparalleled comfort and longevity for low-medium risk users.

The tried and trusted design of the Forté ICON offers excellent pressure injury prevention, safety, mobility and independence without compromise on exceptional user comfort, satisfaction and improved rest.

The ICON is stocked in Soft, Medium and Firm configurations and in Single, Single Long, King Single, King Single Long, Double, Queen and Split Queen sizing. This ensures the ICON is a perfect ready-made solution.

Australian made by Forté Healthcare in Armidale, the ICON range is synonymous with quality, performance, longevity and functionality and is trusted by leading Hospitals and healthcare professionals to deliver clinical results and positive outcomes.



ICON MAXX 500kg

Supporting patients up to 500kg the Forté Icon Maxx Medium Risk Bariatric Pressure Care support surface is a trusted bariatric care solution delivering outstanding performance.



Code	Dimer (L x W x		S	Size	Pr	roduct Ratin	gs	
IM5S1000	1980x8	80x200	S	ingle	Shear	0		5
IM5SL1000	2030x8	80x200	Sing	le, Long	& Friction			_
IM5KS1000	1980x10	50x200	King	g Single		0		5
IM5KSL1000	2030x10	50x200	King Si	ngle, Long	Repositioning			_
IM5EW1000	1980x11	50x200	Extr	ra-Wide	Infection	0		5
IM5EWL1000	2030x11	50x200	Extra-\	Vide, Long	Control			_
IM5D1000	1980x13	980x1350x200 D		ouble	F irmer e e e	0		5
IM5DL1000	2030x13	50x200	Dout	ole, Long	Firmness			-•
IM5Q1000	1980x15	1980x1530x200			Moisture &	0		5
IM5QL1000	2030x15	30x200	Que	en, Long	Microclimate			_
IM5K1000	1980x18	50x200		King	Performance	0		5
IM5KL1000	2030x18	50x200	Kin	g, Long	& Longevity			
-	Custo	omise	To suit any	/ bed platform	Mobility &	0		5
Cover			Warranty	y	Function			
	Advantiflex Classic with Extra Heavy-Duty Base			n er	Pressure Care Rating MEDIUM RISK			
Therape	utic Weight	Range			Applic	ations		
	120 - 500kg					ged Care » Hon	necare	

ICON MAXX 350kg

The Icon Maxx 350kg mattress is a 4-layered static foam bariatric mattress with firm hinged strengthened sides, triple segmented base and Advantiflex Classic pressure care cover. Suited to clients between 90-350kg, it is a medium risk high performance mattress.



Code	Dimer (L x W x		S	Size	Pr	oduct Ratings	
IM1S1000	1980x8	80x180	S	ingle	Shear	0 5	
IM1SL1000	2030x8	80x180	Sing	le, Long	& Friction		
IM1KS1000	1980x10	50x180	King	g Single	D	0	
IM1KSL1000	2030x10	50x180	King Si	ngle, Long	Repositioning		
IM1EW1000	1980x11	50x180	Extr	a-Wide	Infection	0	
IM1EWL1000	2030x11	50x180	Extra-V	Vide, Long	Control		
IM1D1000	1980x13	50x180	De	ouble		0	
IM1DL1000	2030x1350x180		Dout	ole, Long	Firmness		
IM1Q1000	1980x1530x180		Q	ueen	Moisture &	0	
IM1QL1000	2030x15	30x180	Quee	en, Long	Microclimate		
IM1K1000	1980x18	50x180	H	King	Performance	0	
IM1KL1000	2030x18	50x180	King	g, Long	& Longevity		
-	Custo	omise	To suit any	bed platform	Mobility &	0	
Cover			Warranty	/	Function		
	Advantiflex Classic with Extra Heavy-Duty Base			5 Year Foam 2 Year Cover		MEDIUM RISK	
Therape	utic Weight	Range			Applic	ations	
	90 - 350kg			» H	ospital Wards » Ag	ed Care » Homecare	

HOMECARE ICON - SOFT



	Code Dimension (L x W x D mr				Size	Pr	roduct Ratings	
S	ICONS15	S	1900x9	00x150		Short Single	Shear	0 5
nes	ICONSL15	is	2030x9	00x150		Long Single	& Friction	
Thickness	ICONKSL1	5S	2030x10	070x150	L	ong King Single	Denesitiening	0 5
μ	ICONDL15	5S	2030x13	350x150		Long Double	Repositioning	
15cm	ICONQL1	55	2030x15	520x150		Long Queen	Infection	0 5
-	ICONSQL1	5S	2030x7	60x150		Split Queen	Control	
s	ICONS20	s	1900x9	00x200		Short Single	F :	0 5
20cm Thickness	ICONSL20	S	2030x9	00x200		Long Single	Firmness	
lick	ICONKSL2	0S	2030x10)70x200	Long King Single		Moisture &	0 5
μ	ICONDL20	ICONDL20S 2030x1350x200 ICONQL20S 2030x1520x200			Long Double	Microclimate		
0cn	ICONQL20			Long Queen		Performance	0 5	
2	ICONSQL2	0S	2030x7	60x200		Split Queen	& Longevity	
	-		Custo	omise	To su	iit any bed platform	Mobility &	0 5
	Co	ver			Warı	ranty	Function	
	Luxury Quilt	ed Home	care		5 Year Foam 2 Year Cover			LOW - MEDIUM RISK
		The	rapeutic \	Neight Rar	nge		1	Applications
	15cm	28-	- 130kg	20cm	1	28 - 180kg		» Homecare

HOMECARE ICON - MEDIUM



	Code		nsions x D mm)		Size	Pi	oduct Ra	atings		
S	ICONS15M	1900×9	900x150		Short Single	Shear & Friction	0			5
nes	ICONSL15M	2030x9	900x150		Long Single					_
Thickness	ICONKSL15	4 2030x1	.070x150	L	ong King Single	Denesitiening	0			5
ЧЦ	ICONDL15M	2030x1	.350x150		Long Double	Repositioning				
.5cm	ICONQL15M	1 2030x1	520x150		Long Queen	Infection	0			5
-	ICONSQL15	4 2030x	760x150		Split Queen	Control				
s	ICONS20M 1900x900		900x200	Short Single		Firmness	0			5
Thickness	ICONSL20M	2030x9	900x200	Long Single		Firmess				
lick	ICONKSL20	4 2030x1	070x200	L	ong King Single	Moisture & Microclimate	0			5
Ì	ICONDL20M	2030x1	350x200		Long Double				-	_
20cm ⁻	ICONQL20M	CONQL20M 2030x1520x200		Long Queen		Performance	0			5
2	ICONSQL20	M 2030x	760x200		Split Queen	& Longevity				
	-	Cust	omise	To su	it any bed platform	Mobility &	0			5
	Cov	er		Warı	ranty	Function			1	
	Luxury Quilted	d Homecare			Foam Cover	Pressure Care Rating	LOW	- MEDIUM	I RISK	(
		Therapeutic	Weight Ran	ige			Applicati	ons		
	15cm	40 - 165kg	20cm		40 - 200kg		» Homeca	are		

HOMECARE ICON - FIRM



			x D mm)		Size	Pr	oduct Ra	tings		
S	ICONS15F	1900x	900x150		Short Single	Shear	0	_		5
nes	ICONSL15	F 2030x	900x150		Long Single	& Friction				
Thickness	ICONKSL15	F 2030x	1070x150	L	ong King Single	Repositioning	0			5
ЧЦ	ICONDL15	F 2030x	1350x150		Long Double	Repositioning				
15cm	ICONQL15	F 2030x	1520x150		Long Queen	Infection	0			5
-	ICONSQL15	5 F 2030x	760x150		Split Queen	Control				
s	ICONS20F	1900x	900x200		Short Single	Firmness	0			5
20cm Thickness	ICONSL20	F 2030x	900x200		Long Single	Firmness				
nick	ICONKSL20	PF 2030x2	1070x200	Long King Single		Moisture &	0			5
μ	ICONDL20	F 2030x:	1350x200		Long Double	Microclimate				
0cn	ICONQL20	F 2030x:	1520x200	Long Queen		Performance	0			5
2	ICONSQL20	DF 2030x	760x200		Split Queen	& Longevity				
	-	Cus	tomise	To su	it any bed platform	Mobility &	0			5
	Cov	ver		Warr	ranty	Function			1	_
	Luxury Quilte	d Homecare		5 Year Foam 2 Year Cover			LOW	- MEDIUN	4 RISI	<
		Therapeutic	Weight Ran	ige			Applicatio	ons		
	15cm	55 - 200kg	20cm	20cm 55 - 300kg			» Homeca	re		

FOAM CORE FEATURES



AIROFORM MEMORY BREATHE IMMERSION INTERFACE LAYER

- » High Temperature Stability to deliver consistent immersion, performance and comfort
- » Maximises Patient contact with Support Surfaces Providing Pressure
- » Redistribution
- » Alleviates localised pressure points
- » Depth calibrated to maximise functionality and patient mobility
- » Unique Airoform Breathe ventilation system minimises heat entrapment and enhances core circulation providing a cooler sleep surface
- » Visco-elastic/Memory Foam cell structure provides low-shear surface
- » Firmness: Available Soft, Medium, Firm

SOFT	MEDIUM	FIRM

DELUXE GRADE MID-LAYER

- » Open cell high quality foam
- » Provides exceptional comfort and postural support for repositioning and patient care
- » Available Soft, Medium, Firm



PREMIUM FIRM FOUNDATION LAYER

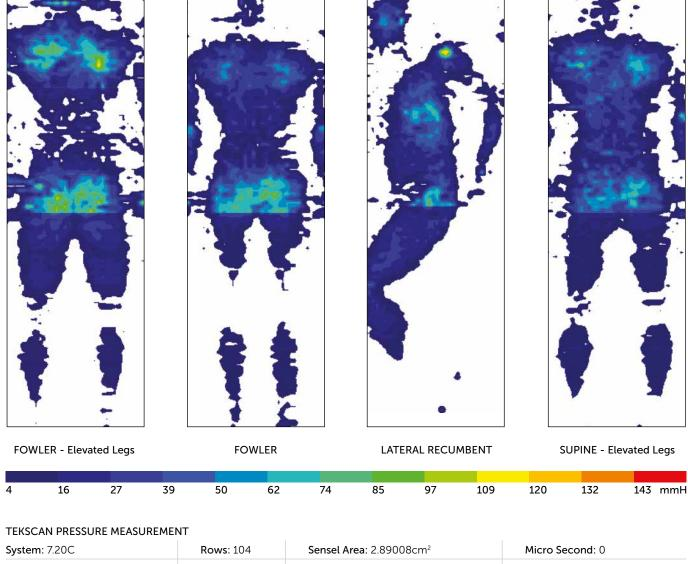
- » Provides protection against 'bottoming-out' during transfer, repositioning and whilst in the inclined/fowler position
- » Provides exceptional comfort, support for repositioning and patient care
- » Available Soft, Medium, Firm



HINGED STRENGTHENED SIDES

- » Increase lateral stability of support surface
- » Improves patient safety and encourages central patient positioning
 - » Make patient transfers easier
 - » Unique hinge profile reduces foam fatigue and allows the mattress to easily conform to varied bed positions
- » Enables ease of primary patient care

CLINICAL PRESSURE MAPPING



Duration: Pressure Mapping was captured after 6 hours of subject laying upon support surface			Ambient Temperature: 21°C		
Bed Surface: Alrick, 5 Function Electric Hospital Bed		Subject: 98kg, Male	Height: 188cm		
PRESSURE MAPPING PARAMETERS					
Sensor Type: 5400D	Cols: 34	Seconds per Frame: 0.010319	Units: mmHg		
System: 7.20C	Rows: 104	Sensel Area: 2.89008cm ²	Micro Second: 0		

MATTRESS COVERS

LATEST DESIGN & TECHNOLOGY

Custom made to your requirements, Forté Medical covers utilise premium quality raw materials sourced from leading manufactures such as Sioen Industries (Belgium) and Dartex Coatings (UK).

We understand the complex interaction between the medical cover, the support surface and the patient and ensure the properties of the medical covers we manufacture perfectly compliment the support surface and exceed patient care requirements.

Forté medical covers address medical requirements such as interface pressure relief, shear reduction, microclimate management, durability, and infection control.

Our state-of the art manufacturing facility in Armidale, New England incorporates high frequency welding capability, advanced sewing machinery and digital branding capability.

We specialise in custom made requirements, from 1 cover to 1000, we have the expertise to fulfill your requirements competitively and on-time.



PREMIFLEX

PREMIFLEX ULTRA PRESSURE CARE COVER



OUR PREMIUM COVER

The Forté Premiflex Ultra Breathe Covers Range builds on the attributes of the Premiflex range and delivers superior infection control and overall mattress longevity. Acute care environments often result in prolonged exposure to high humidity and moisture as result of reduced mattress rest periods and higher utilisation. Premiflex Ultra Breathe technology increases the ability of the cover to allow moisture to escape and consequently reducing condensation and formation of contaminants within the cover. Benefits of this include less risk of mould developing and greater foam performance.

PREMIFLEX PFPU1100 PRESSURE CARE POLYURETHANE UPPER MATERIAL

» 4-Way Stretch, Vapour Permeable - Purple

DOUBLE COATED PREMIFLEX PFPU1200 POLYURETHANE BASE MATERIAL

» Robust, Vapour Permeable, Deep Grey

FULL VAPOUR PERMEABILITY

INFECTION CONTROL & COMPLIANCE

» 10,000ppm chlorine based cleaning agent concentration suitability, Inherent Anti-Microbial Protection, Fire retardant, High frequency sealed and welded seams

CONSTRUCTION

» High frequency welded zipper, Zipper waterfall protection flap, High frequency sealed and welded seams.

ADVANTIFLEX

ADVANTIFLEX CLASSIC PRESSURE CARE COVER



Belgium made polyurethane coated upper and heavy duty PVC Base ensures that Forté Advantiflex Covers deliver consistent care, comfort and durability. Utilising premium quality medical grade fabrics, Forté Combination Covers are a tried and proven medical grade Pressure Redistribution Cover.

ADVANTIFLEX PU1100 PRESSURE CARE POLYURETHANE UPPER MATERIAL

» 4-Way Stretch, Vapour Permeable - Blue

HEAVY DUTY PVC BASE MATERIAL

» Durable, 100% Waterproof - Grey

INFECTION CONTROL & COMPLIANCE

» Inherent Anti-Microbial Protection, Fire retardant, High frequency sealed and welded seams

CONSTRUCTION

» High frequency welded zipper, Zipper waterfall protection flap, High frequency sealed and welded seams.

HOMECARE

LUXURY QUILTED PRESSURE CARE COVER



Open weave, breathable pressure care cover which looks and feels comparable to a luxury conventional residential mattress. 4-Way Stretch, anti-shearing, conforming open weave fabric compliments the multi-tiered foam structure offering pressure redistribution, immersion, and envelopment.

High breathability to aid in microclimate control, encourages air circulation which promotes health micro-climate conditions at the skin interface and provides cooler comfort important for hot sleepers.

LUXURY QUILTED QC1000 MATERIAL

- » Excellent breathability open weave structure allows cooler sleep and reduces heat related sweating and discomfort
- » 4-Way Stretch preventing hammocking and stretching beneath bony regions
- » Anatomically Contouring compliments immersion, envelopment and pressure distribution within mattress
- » Anti-Shearing and Anti-Friction for protection of vulnerable skin
- » High Quality, Luxury Comfort
- » Standard Colour: Textured White

EXCELLENT STRETCH

» Reduces 'Hammocking' and material tension, Lowers interface pressure

BREATHABLE

- » Encourages air circulation which promotes healthy micro-climate conditions at the skin interface, ensuring excessive sweating is wicked away
- » Provides comfort especially to 'hot sleepers'
- » Allows moisture and humidity present within the foams to easily escape for improved foam performance and longevity

CLEANING & CARE

- » Removable
- » Spot Clean

COMPLIANCE

- » Not suitable for incontinent patients
- » Material manufactured in Australia
- » High Quality materials and construction

CONSTRUCTION

- » 180° / Two-Sided Integrated Zipper Allows easy cover removal
- » High-Quality Sewn Seams
- » Robust and durable



CUSTOM OPTIONS



CONCAVE PROTECTION SIDES

- » Provides gentle protection for patients inclined to turn out of bed
- » Quality foam conforms to patient transfer and primary care whilst maintaining its profile
- » Unique hinge points allow mattress to easily conform to varied bed positions.



SUPER SHEAR INNER COVER

- » Low friction, Anti-Shearing Inner cover compartmentalised to segregate the modular regions of the Zephair in turn delivering a series of shear reduction levels
- » Dramatically reduces shearing forces at the patient interface
- » Fine stretch Lycra based material is wrinkle free and conforming to varied bed positions
- » Provides additional protection to the foam core
- » Included on the Zephair Mattress

CUSTOM LABELLING

- » Ward/Location Printing for Asset Management
- » Uniform Audit Data Records
- » Assists with matching mattresses with the correct sized beds fully digital, high flexibility and definition allowing print of smaller fonts.

ASSURE EVACUATION SYSTEM

- » All Cross-Patient & Pull Straps Fully contained in pockets Integrated within the foam core to prevent straps from becoming entangled or at risk of infection whilst remaining easy to access.
- » Includes Foam Core Modification to allow foams to encapsulate patient, and reduces co-efficient of friction forces during evacuation
- » Low Resistance base sheet to allow the mattress to slide easily
- » Integrated Carry Handles
- » Every component meets all infection control standards all seams welded, all exposed components 100% wipe-clean



CUSTOMISATION

- » Every patient is unique and no two care environments are necessarily the same.
- » All Forté Healthcare products are manufactured and designed in the state of the art manufacturing facility in Armidale, Australia.
- » Common sizes and models are held in stock, the rest is made to order. This means Forté can customise any product to suit your specific needs.
- » Any standard or custom product can be made to suit any requirement and bed platform – from neonatal and paediatric needs through to king size luxury domestic beds, truncated stretcher mattress or complex acute care bed systems.





All mattresses are designed and manufactured in Armidale NSW, AUSTRALIA in accordance with all Australian manufacturing and clinical standards.



1300 848 077 www.backtosleep.com.au info@backtosleep.com.au