



# **Empresa** Complex Needs Bed

Featuring Floorbed Technology





enablelifecare.com.au





# FAST

Our large warehouse and sophisticated fulfilment systems mean we can deliver with speed. This is supported by our online customer services, making it easy to track orders and re-order.

# INTELLIGENT

Years of research and development have allowed us to find care solutions that are affordable, innovative and useful. Our products cover manual handling pressure care and patient safety.

# CARE

We know our products inside and out and we want to share this knowledge and expertise. We help our customers find the right care solutions, as well as offering ongoing training, support and product maintenance. Helping you deliver **exceptional clinical outcomes** and improved safety



## Your choice of bed for complex needs doesn't have to be a compromise

Even with the diverse demands of clinical care, staff and resident safety, and efficiency – we've managed to bring these all together in the Empresa Complex Needs bed.

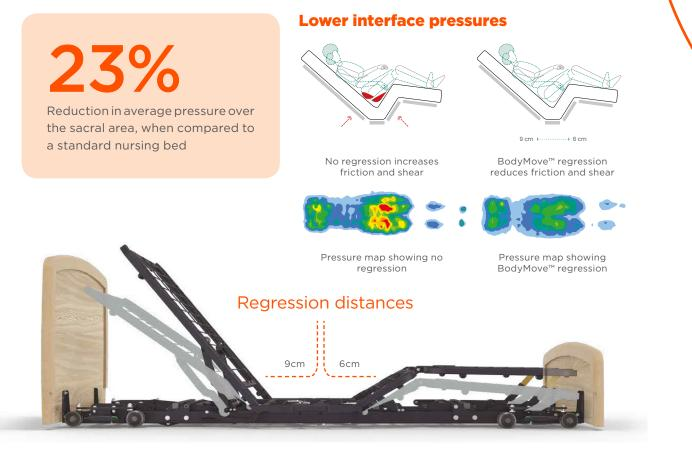


### Your first line of defence in pressure area care



When moving from a supine to sitting position in bed, the body naturally lengthens. Empresa's BodyMove<sup>™</sup> auto-regression feature accommodates this change, so not only does it help with pressure distribution and reduction of shear for enhanced wound care support, it improves comfort too.

Prolonged mechanical loading of soft tissues covering bony prominences, such as when an individual is in bed, may lead to degeneration of skeletal muscle tissue. Pressure redistribution and repositioning of an individual is undertaken to reduce the duration and magnitude of pressure over vulnerable areas of the body.<sup>5</sup>



enable

# Human factors at the **centre of design**

Driven by an understanding of your requirements, a range of integrated functionality comes as standard to support caregiving and make your life easier.

# **ERGONOMIC HANDLING**

### **Pre-programmed "one-touch care"**

Easy positioning of residents at one touch of a button, helps negate the need for lifting and saves staff time and effort. Comfortable to hold handset, accessible from anywhere around the bed.

### **800mm bed height**

Full height adjustment for caregiver safety and aiding the delivery of high quality care to residents.



FULL NURSING HEIGHT







COMFORT POSITION



Safety first -----

## **Lockout feature**

Prevents unauthorised and inadvertent use of the handset.

## Auto safety-stop

Inhibits bed from being lowered below 200 mm, without caregiver action.



# Adjustable padded mesh side rails

Side rails drop to below the height of the mattress making for effortless transfers.





## Right product, right time, right place

### You want products which optimise use of your facility and resources, and provide simple, cost-effective solutions

Balancing caregiving with operational efficiency, the versatility of the Empresa bed puts everyone in control, helping ensure excellent outcomes and maximising asset utilisation.



The Empresa bed caters for a maximum patient weight of 240 kg.




### **Expandable width and length**

Having the option to adjust the length and width of the Empresa bed, together with a wide range of universal accessories means you can utilise assets fully, with less risk of downtime, even when the profile of your residents changes.



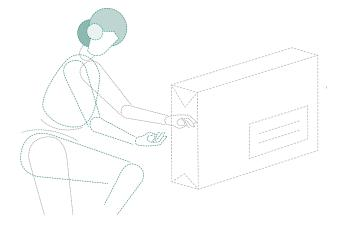
# **Raises vertically**

Uses a vertical lift mechanism to raise the bed, reducing space demands and helping prevent damage to walls.



## **Simplified decision making**

The Empresa bed enables you to standardise on bed choice, helping to streamline procurement, reduce training needs and future-proof your requirements.



## Support from start to finish

Working as part of your team, we will help capture your requirements and refine your specification. And our complete turnkey service and dedicated project management team will make implementation smooth and easy.



## Available in



PADDED VINYL IN NIGHT SKY



WOOD FINISH IN LISSA OAK

### Accessories



1050 MM WIDTH EXTENSION LENGTH EXTENSION

# **Technical specification**

Overall dimensions	1015 mm width x 2090 mm length
Mattress size standard width Mattress size with width extension Mattress size with length extension	900 mm width x 2000 mm length 1050 mm width x 2000 mm length 2200 mm length
Mattress platform height	100 mm to 800 mm
UniSafe braking system	2 sets of brakes, each secure 4 castors
8 castors	4 lockable castors; 4 castors to aid manoeuvrability
Castor diameter	63 mm
Maximum lifting pole load	75 kg (12 st)
Auto regression	BodyMove technology
Backrest max. angle	70 degrees
Legrest max. angle	36 degrees
Tredelenburg function	12 degrees
Liquid ingress protection	IPX6
Safe working load	275 kg (43 st)
Max. patient weight	240 kg (38 st)
Bed weight	120 kg (19 st)
Warranty	Frame: 10 years   Electric/parts: 3 years



BA4100	Qty	Empresa Complex Needs Bed, Single Padded Vinyl, Night Sky, Fabric Side Rails 90x200cm
BA4000	1	BED, Empresa, Floorline
BA7886	2	BED END, Empresa, Group-D, Single, suit Fabric Side Rail, Padded Vinyl, Night Sky
BA7848-C	1	RAIL, Fabric siderail set, suit Empresa, 200cm
BA8386	1	SIDE RAIL, Metal bars, Empresa 2000mm, (Set of 4)
BA7887	1	Empresa Fabric Side Rail Bracket Set, FL6 (Set of 4)

BA4110	Qty	Empresa Complex Needs Bed, Long Single Padded Vinyl, Night Sky, Fabric Side Rails, 90x220cm
BA4000	1	BED, Empresa, Floorline
BA7886	2	BED END, Empresa, Group-D, Single, suit Fabric siderail, Padded Vinyl, Night Sky
BA7855	1	PACKER KIT, Fabric Side Rail Kit, 220cm, Empresa (Set of 4)
BA0964	2	LENGTH EXTENSION, Empresa, 10cm
BA7850-C	1	SIDE RAIL, Empresa, Fabric only 2200mm (Set of 2)
BA8389	1	SIDE RAIL, Metal Bars, Empresa, 2200mm (Set of 4)
BA7887	1	Empresa Fabric Side Rail Bracket Set, FL6 (Set of 4)

BA4120	Qty	Empresa Complex Needs Bed, King Single Padded Vinyl, Night Sky, Fabric Side Rails, 107x200cm
BA4000	1	BED, Empresa, Floorline
BA7898	2	BED END, Empresa, Group-D, KS, suit Fabric siderail, Padded Vinyl, Night Sky, Custom,
BA8246	1	WIDTH EXTENSION, Empresa, 105cm
BA7848-C	1	RAIL, Fabric siderail set, suit Empresa, 200cm
BA8386	1	SIDE RAIL, Metal bars, Empresa 2000mm (Set of 4)
BA7887	1	Empresa Fabric Side Rail Bracket Set, FL6 (Set of 4)

BA4130	Qty	Empresa Complex Needs Bed, Long King Single Padded Vinyl, Night Sky, Fabric Side Rails, 107x220cm
BA4000	1	BED, Empresa, Floorline
BA7898	2	BED END, Empresa, Group-D, KS, Suit Fabric Side Rail, Padded Vinyl, Night Sky, Custom
BA8246	1	WIDTH EXTENSION, Empresa, 105cm
BA7855	1	PACKER KIT, Fabric Side Rail Kit, 220cm Empresa (Set of 4)
BA0964	2	LENGTH EXTENSION, Empresa, 10cm
BA7850-C	1	SIDE RAIL, Empresa, Fabric only 2200mm (Set of 2)
BA8389	1	SIDE RAIL, Metal Bars, Empresa, 2200mm (Set of 4)
BA7887	1	Empresa Fabric Side Rail Bracket Set, FL6 (Set of 4)

BA4140	Qty	Empresa Complex Needs Bed, Single, Arc, Lissa Oak, Fabric Side Rails, 90x200cm
BA4000	1	BED, Empresa, Floorline
BA7885	2	BED END, Empresa, Group-D, Arc for Fabric Side Rails, Lissa Oak
BA7848-C	1	RAIL, Fabric siderail set, suit Empresa, 200cm
BA8386	1	SIDE RAIL, Empresa, Fabric only 2000mm (Set of 2)
BA7887	1	Empresa Fabric Side Rail Bracket Set, FL6 (Set of 4)

BA4150	Qty	Empresa Complex Needs Bed, King Single, Arc, Lissa Oak, Fabric Side Rails, 107x200cm
BA4000	1	BED, Empresa, Floorline
BA7885	2	BED END, Empresa, Group-D, Arc for Fabric Side Rails, Lissa Oak
BA8246	1	WIDTH EXTENSION, Empresa, 105cm
BA7848-C	1	SIDE RAIL, Empresa, Fabric only 2000mm (Set of 2)
BA8386	1	SIDE RAIL, Metal Bars, Empresa, 2000mm (Set of 4)
BA7887	1	Empresa Fabric Side Rail Bracket Set, FL6 (Set of 4)



BA4160	Qty	Empresa Complex Needs Bed, Long Single, Arc, Lissa Oak, Fabric Side Rails 90x220cm
BA4000	1	BED, Empresa, Floorline
BA7885	2	BED END, Empresa, Group-D, Arc for Fabric Side Rail, Lissa Oak
BA0964	1	LENGTH EXTENSION, Empresa, 10cm
BA7855	1	PACKER KIT, Fabric Side Rail Kit, 220cm, Empresa (Set of 4)
BA7850-C	1	SIDE RAIL, Empresa, Fabric only 2200mm (Set of 2)
BA8389	1	SIDE RAIL, Metal bars, Empresa, 2200mm (Set of 4)
BA7887	1	Empresa Fabric Side Rail Bracket Set, FL6 (Set of 4)

BA4170	Qty	Empresa Complex Needs Bed, Long King Single, Arc, Lissa Oak, Fabric Side Rails 107x220cm
BA4000	1	BED, Empresa, Floorline
BA7885	2	BED END, Empresa, Group-D, Arc for Fabric Side Rail, Lissa Oak
BA8246	1	WIDTH EXTENSION, Empresa, 105cm
BA0964	2	LENGTH EXTENSION, Empresa, 10cm
BA7855	1	PACKER KIT, Fabric Side Rail Kit, 220cm, Empresa (Set of 4)
BA7850-C	1	SIDE RAIL, Empresa, Fabric only 2200mm (Set of 2)
BA8389	1	SIDE RAIL, Metal bars, Empresa, 2200mm (Set of 4)
BA7887	1	Empresa Fabric Side Rail Bracket Set, FL6 (Set of 4)

# NOTES



At Enable we source quality, affordable and innovative products globally and have them available for fast delivery. But we do more than just provide products.

We give the knowledge and support to help our customers grow their business and deliver better life care.



ENABLE LIFECARE PTY LTD T 1300 370 370 enablelifecare.com.au



313-315 Whitehorse Road Balwyn VIC 3103 Tel: 1300 848 077 w: backtosleep.com.au e: info@backtosleep.com.au

